### ommerciel

# KIDBROOKE SQUARE SE3

New Retail, Leisure and Workspace Opportunities next to Kidbrooke Railway Station



Transport for London



## THE AREA

Kidbrooke is well located in South East London in the Royal Borough Greenwich. Kidbrooke is situated to the north west of Eltham and approximately 1 mile / 1.6 km to the south of Blackheath. Central London (Charing Cross) is approximately 7.5 miles / 12 km to the north west.

Kidbrooke and the surrounds has been transformed in recent years. The former Ferrier Estate is currently being developed by Berkeley Homes for the Kidbrooke Village scheme, which once complete will provide in the order of 5,300 homes, a 100 acre park and 300,000 sq. ft. of commercial space. Approximately 1,900 homes have now been built and it is already regarded as one of London's most successful regeneration schemes.

Kidbrooke Square is situated immediately to the north of Kidbrooke Village, on the opposite side of Kidbrooke Railway Station. Both schemes benefit from direct pedestrian access to the station. Kidbrooke Square is close to several large parks including Cator Park, Green Park and Blackheath Park. The site is bound by the Bexleyheath (National Rail) railway line to the south, the A2213-Kidbrooke Park Road to the north and northwest and the A2 to the east.

Kidbrooke Railway Station is around a 1 minute walk from Kidbrooke Square. Rail services are operated by Southeastern, with regular trains running to London Victorian and London Cannon Street.



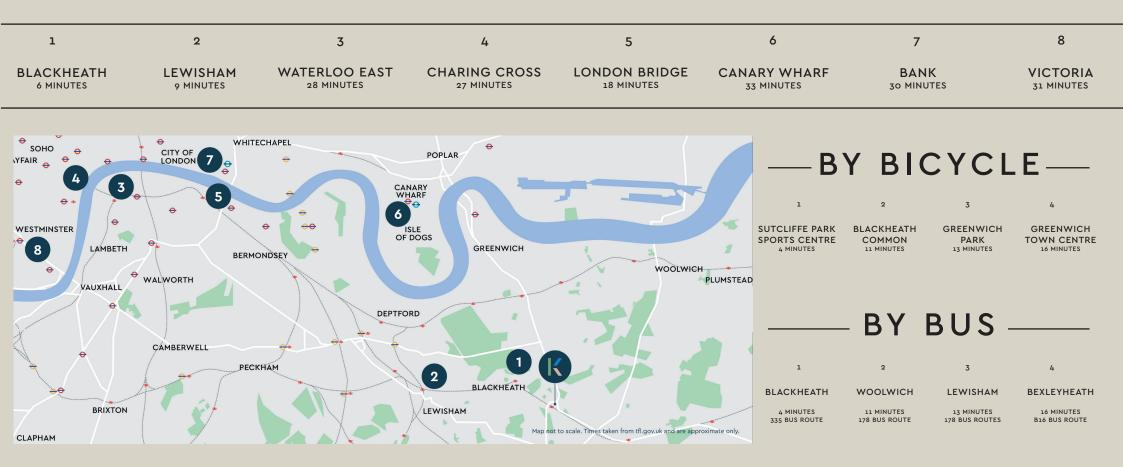


# CONNECTIVITY

### **LONDON** ON YOUR DOORSTEP

#### From Kidbrooke station

Kidbrooke has had a railway station since 1895. Today, the new station is operated by Southeastern and is in Zone 3. Trains run to to London Charing Cross, Victoria and Cannon Street from its two platforms as well into leafy Surrey and Kent and beyond. You can be in central London for work, a meeting or fun quickly and easily. Or you can head for the country or perhaps a day out on the south coast.



### THE SCHEME

Kidbrooke Square is an ambitious regeneration project being developed by Kidbrooke Partnership LLP, a joint venture between TfL and Notting Hill Genesis.

Once complete, the scheme will provide 619 new homes with 50% affordable (51% Shared Ownership, 49% London Affordable Rent) and 2,020 sq. m. / 21,743 sq. ft. of commercial accommodation. Completion of the scheme will create the 'Kidbrooke Hub', a new local centre for Kidbrooke centred adjacent to the railway station.

The development comprises three phases. Phase 1 is currently under construction and will be completed in sections from April 2022 to September 2023. Phase 1 will comprise 413 homes.

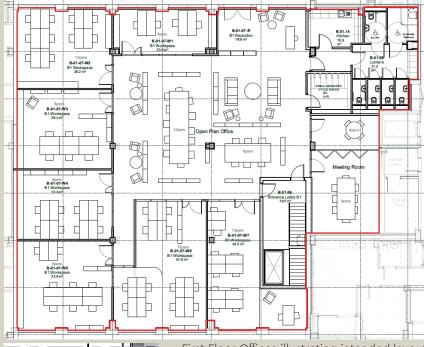




# WORKSPACE OPPORTUNITY

### BLOCK B FIRST FLOOR OFFICE

APPROX. 4,935 SQ FT / 458.47 SQ M



First Floor Offices illustrating intended layout

The offices will be delivered to a 'CAT A+' condition. The fitout will included the installation of WCs, a kitchen and cycle storage area. Access to the offices will be via a self contained ground floor entrance lobby, with staircase and Platform lift installed. Fitout specification outlined below. The full specification document is available on request:

#### CEILINGS

#### Office Areas

Exposed concrete slabs, surface mounted services, coordinated to suit partition layout and M&E strategy.

#### WC / Showers

Exposed concrete slabs, surface mounted services, coordinated to suit partition layout and M&E strategy.

#### PARTITIONING

The offices will be partitioned in line with the floorplan. WC and Kitchenette – Optima glazed partition panels between workspace units, single-glazed 16.8mm acoustic laminate glass. Full height plasterboard 75mm timber or metal stud work, 1 layer moisture resistant plasterboard and 1 layer 12mm plywood to inner face and 2 layers of moisture resistant plasterboard to the outer face. Mineral wool to meet acoustic requirements. Tape and joint, painted finish.

#### FLOORING

#### First Floor Office areas

Resin based industrial floor paint with anti slip (R1O) classification to all screeded areas. Altro Tect plus or equivalent.

### First Floor Office WCs / Showers and Kitchenettes

WC/Bathroom/Showers - R10 slip resistance. Noracare Uneo product and 100mm coved skirting. Accessible Shower - Noraplan Ultra Grip (R11 slip resistance).

Kitchenette – Forbo Sheet Vinyl (12022) Concrete Roll. Bike Store – Polyurethane Sealer.

#### HEATING / COMFORT COOLING

#### Office Spaces

HIU based system connected to local heat network, surface mounted panel radiators with individual thermostatic controls. Cooling to be provided for CAT B.

#### LIGHTING

#### Office spaces

Surface mounted, modular, steel body, white finish, 600x600mm 39.9W LED suspended, Dextra Lighting, Modsu L68, 111.25Llm/W ('D2465-WSD-ZZ-SH-E-6301')

#### FURNITURE, FIXTURES & EQUIPMENT

#### Kitchen units

Laquered laminate soft mat base and wall units with Corian 20mm worktop.

#### SANITARYWARE / BRASSWARE AND WC / SHOWER FIXTURES

#### WCs, unisex cubicles

White ceramic WC pan with concealed cistern and white ceramic wash hand basin with single mixer lever tap, details as per sanitaryware schedule.

#### LIFT

Supplier will be Platform Lift Company.

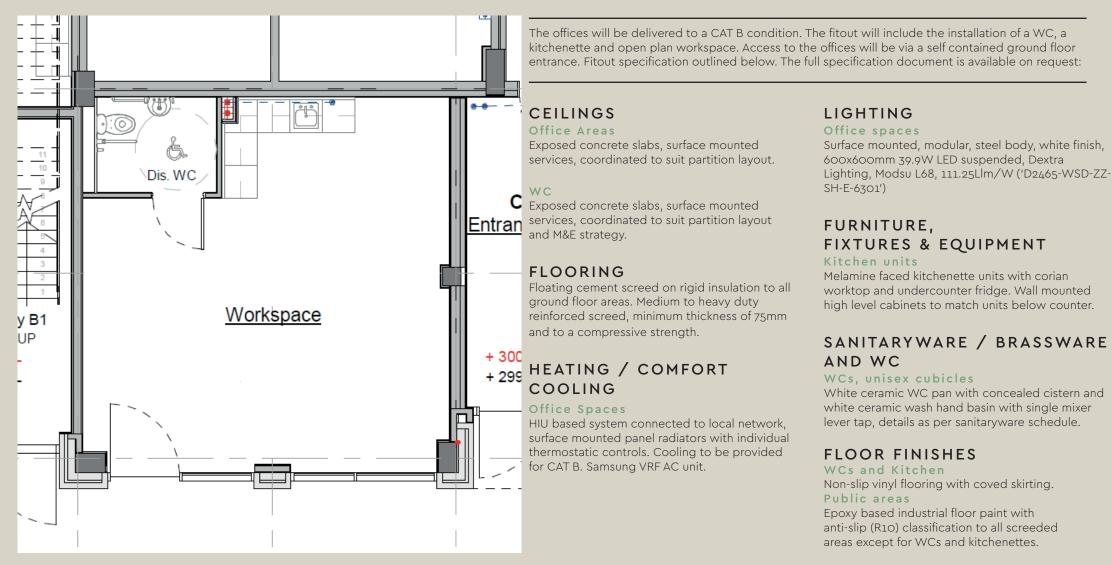


Platform

# WORKSPACE OPPORTUNITY

#### **BLOCK C GROUND FLOOR OFFICE**

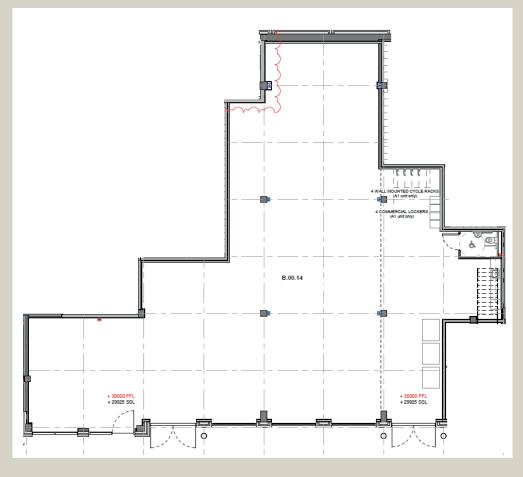
APPROX. 455 SQ FT / 42.27 SQ M





# **RETAIL OPPORTUNITY**

#### **BLOCK B GROUND FLOOR RETAIL** APPROX. 3,814 SQ FT / 354.32 SQ M



This unit will be delivered to an enhanced shell and core condition. The fitout will include the installation of a WC and storage area. Access will be via a self contained ground floor entrance. Fitout specification outlined below. Kitchen location shown on pland for illustrative purposes. To be installed by tenant. The full specification document is available on request:

#### CEILINGS

#### **Retail Areas**

Exposed concrete slabs, surface mounted services, coordinated layout and M&E strategy.

#### WC

Exposed concrete slabs, surface mounted services, coordinated to suit partition layout and M&E strategy.

Unisex accessible - Doc M pack sanitary ware with contrasting colour grab rails, Doc M single lever mixer tap, wall mounted mirror (safety glass).

#### **FINISHES**

#### **Retail Areas**

Painted all exposed concrete surfaces using clear concrete sealant.

#### WC

Painted concrete surfaces using washable and moisture proof paint.

#### FLOORING

WCs Non-slip vinyl flooring with coved skirting.

#### Retail areas

Resin based industrial floor plaint with anti slip (R10) classification to all screeded areas. Altro Tect Plus or equivalent.

#### HEATING, VENTILATION AND PLUMBING

#### Ventilation

In-line extract fan per WC, connected to the external facade at high level or to a vertical riser to roof level.

#### WATER

#### WC / Shower

Pipework (cold & hot feed). Capped supply to kitchenette positions.

#### LIGHTING

#### **Retail spaces**

General - Surface mounted fluorescent or LED batten fittings (slimline T5, 1500mm, 58W / equivalent) with PC diffusers, surface mounted PVC conduits.

Emergency Lighting - Surface mounted fluorescent or LED batten fittings with 3 hours maintained battery backup. 'Slimline T5, 1500mm, 58W / equivalent' with PC diffusers to match non-emergency versions.



Image showing the unit under construction. Taken April 2023.

# **RETAIL OPPORTUNITY**

RETAIL UNIT BLOCK C

#### KIOSK UNIT BLOCK B APPROX. 267 SQ FT / 24.80 SQ M

This unit will be delivered to a CAT A/ white box specification. The fitout will include the installation of a WC and storage area. Access will be via a self contained ground floor entrance. Fitout specification outlined below. Kitchen location shown on pland for illustrative purposes. To be installed by tenant. The full specification document is available on request:

#### CEILINGS

**Retail Areas** Exposed concrete slabs, surface mounted services, coordinated to suit partition layout and M&E strategy.

#### WC

Exposed concrete slabs, surface mounted services, coordinated to suit partition layout and M&E strategy.

#### FLOORING

#### All areas

Floating cement screed on rigid insulation. Medium to heavy duty reinforced screed, minimum thickness of 75mm and to a compressive strength. Screeded floors to be designed to a loading of 4.0 kN/m2 and installed in accordance with BS 8204

#### WATER

WC's Water supply pipework (cold & hot feed).

#### Kitchenette

Potable water supply pipework (cold and hot feed). Capped cold and hot water supply

#### VENTILATION

#### WC

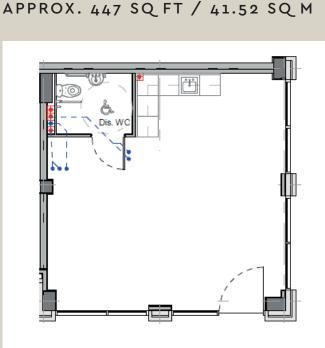
In-line extract fan per WC, connected to the external facade at high level or to a vertical riser to roof level. Power and switching for each fan. Ductwork in place for pentrations as required for future ventilation.

#### FINISHES

WCs and Kitchen Non-slip vinyl flooring with coved skirting.

#### Public areas

Epoxy based industrial floor paint with anti-slip (R10) classification to all screeded areas except for WCs and kitchenettes.



# FURTHER DETAILS

### WORKSPACE UNITS FOR SALE

BLOCK B FIRST FLOOR OFFICES BLOCK (APPROX. 4,935 SQ. FT.)

Tenure New long leasehold For Sale

**Quoting Price** Offers in the region of £1,450,000 (circa £294 psf) exclusive of VAT

BLOCK C GROUND FLOOR OFFICE UNIT (APPROX. 455 SQ. FT.)

Tenure New long leasehold For Sale

**Quoting Price** Quoting price – £147,500 (circa £325 psf) exclusive of VAT. RETAIL UNITS TO LET

BLOCK B GROUND FLOOR RETAIL (APPROX. 3,814 SQ. FT.)

#### Tenure

New effective full repairing and insuring leases on terms to be agreed.

Quoting Rent £80,000 per annum exclusive of VAT

BLOCK B KIOSK UNIT (APPROX. 267 SQ. FT.)

#### Tenure

New effective full repairing and insuring leases on terms to be agreed.

**Quoting Rent** £9,500 per annum exclusive of VAT.

BLOCK C GROUND FLOOR RETAIL UNIT (APPROX. 447 SQ. FT.)

#### Tenure

New effective full repairing and insuring leases on terms to be agreed.

**Quoting Rent** £16,500 per annum exclusive of VAT.

#### Service Charge

The tenant will be responsible for the payment of service charge. The current estimated service charge is approximately £2.50 per sq. ft. per annum exclusive.

#### EPCS

The units are still under construction. Estimated EPC scores for the units are A and B. Occupiers will be expected to maintain these EPC scores.

#### VAT

Please note that the property is elected for VAT. VAT will be payable on sale or letting transactions.

#### Costs

All parties will be responsible for paying their own legal and professional costs.

#### **Technical Specifications**

Unit technical and fitout specifications available on request.

#### **Business Rates**

The units are still under construction. Business rates assessments are yet to be carried out.

#### Timeline

Available to view now. It is estimated the units will be ready for occupation in Q1 2024.



# LIKE WHAT YOU SEE?

#### GET IN TOUCH WITH A MEMBER OF OUR TEAM...

JOHN GIBLIN M: 07867 505604 E: john@cfcommercial.co.uk

#### **CRAIG FISHER** M: 07947 534589 E: craig@cfcommercial.co.uk

### GABRIELLE DRURY

M: 07800 857056 E: gabrielle@cfcommercial.co.uk

These particulars are set out as a general outline only for the guidance of intended purchasers or lessees, and do not constitute part of, an offer or contract. All descriptions, dimensions, reference to condition and necessary permissions for use and occupation, and other details are given without responsibility and any intending purchasers or tenants should not rely on them as statements or representations of fact but must satisfy themselves by inspection or otherwise as to each of them. No person in the employment CF Commercial has any authority to make or give any representation of warranty in relation to this property. Computer Generated Images and proposed uses shown are for indicative purpose only and do not represent the finished specification of the units. All prices are net of VAT unless otherwise stated. Subject to Contract. November 2023.

### **CF C**ommercial